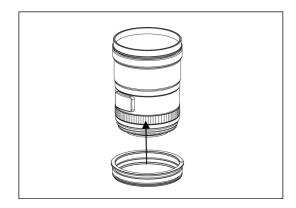


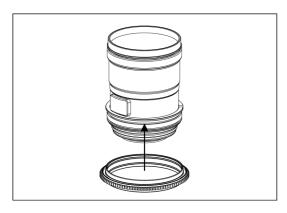
## 19544 C2470f4-Z

## Zoom gear for Canon EF 24-70mm f/4L IS USM

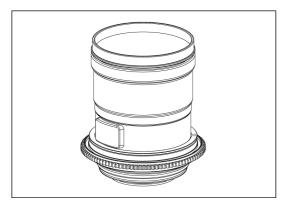
Please follow the instructions below to mount the dedicated zoom gear on the lens.



1. Insert the plastic c-ring as shown and place it over the lens rubber zoom ring.



2. Insert the gear of C2470f4-Z on the plastic c-ring until it reaches the flange of the plastic c-ring.



- 3. To remove the C2470f4-Z gear, reverse the above steps.
- 4. The tightness between the C247of4-Z gear and the lens can be adjusted by removing or adding rubber grips on either sides of the plastic c-ring, spare rubber grips are included in the package.