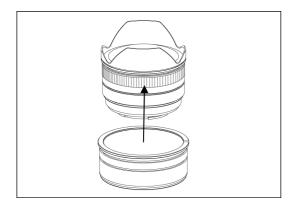


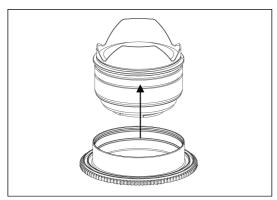
## 19546 SC15-F

## Focus gear for Sigma 15mm F2.8 EX DG Diagonal Fisheye(Canon mount)

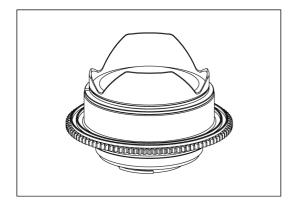
Please follow the instructions below to mount the dedicated focus gear on the lens.



1. Insert the plastic c-ring as shown and place it over the lens rubber focus ring.



2. Insert the gear of SC15-F on the plastic c-ring until it reaches the flange of the plastic c-ring.



- 3. To remove the SC15-F gear, reverse the above steps.
- 4. The tightness between the SC15-F gear and the lens can be adjusted by removing or adding rubber grips on either sides of the plastic c-ring, spare rubber grips are included in the package.