

<u>19721 PS24105-Z Zoom Gear for</u> <u>Panasonic Lumix S 24-105 f4</u>

Instruction Manual

FOREWORD

Thank you for your purchase of a NAUTICAM product.

At NAUTICAM, we pride ourselves in the ability to recognise the requirements of professional as well as amateur underwater photographers and fulfill them through the innovative designs of our products. We strive to achieve a high level of user-friendliness by allowing stress-free installation and easy operation of all important functions of the camera.

Please read this manual carefully before using the product, this will maximise its performance as well as its lifetime.

WARRANTY

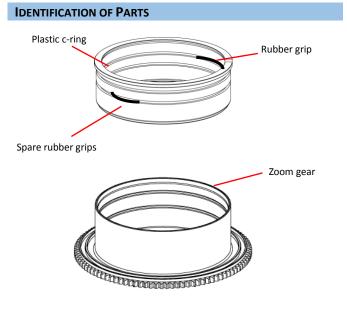
All NAUTICAM Products are warranted against any material and manufacturing defects for two years from the date of purchase for consumer use. This warranty only applies to products purchased from authorised NAUTICAM dealers and does not extend beyond the original retail purchaser.

To return your product for service, please contact your regional authorized service centre(s). Please note that this warranty only applies when the product is purchased in the territory where the service centre is located.

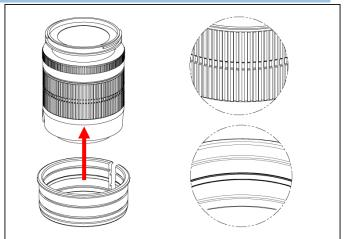
NAUTICAM does not hold responsibility for damage, of any nature, to any equipment used with and/or placed within our products.

NAUTICAM accepts no liability for any loss of captured images or the inability to capture images even if it is due to the malfunctioning of our products.

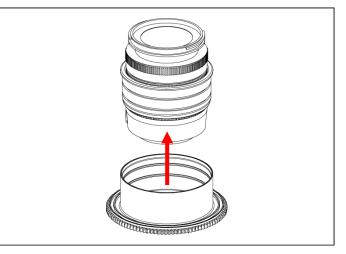
Unauthorised modifications and/or repairs of our products will automatically invalidate the warranty.



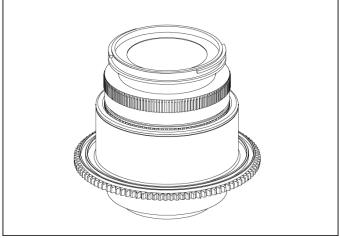
MOUNTING THE GEAR ON LENS



Insert the plastic c-ring as shown and place it over the lens rubber zoom ring.



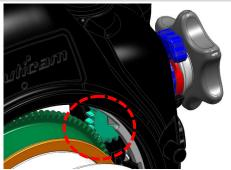
Insert the gear on the plastic c-ring until it reaches the flange of the plastic c-ring.



To remove the gear, reverse the above steps.

The tightness between the gear and the lens can be adjusted by removing or adding rubber grips on either side of the plastic c-ring, spare rubber grips are included in the package.

CONTROLLING THE GEAR



1. The PS24105-Z Zoom gear can be controlled by zoom/focus knob of the housing.

After mount the camera and lens gear into the housing, confirm that the zoom/focus knob operates correctly.

Specifications	
Dimensions:	DIA101 x 17
Туре:	Zoom gear
Compatible lens:	Panasonic Lumix S 24-105 f4

Remark: All Nauticam product manual will be changed to e-manual in end of 2018. Please download corresponding product manuals on <u>Nauticam.com</u> website, or contact us for e-manuals.

--- END ----